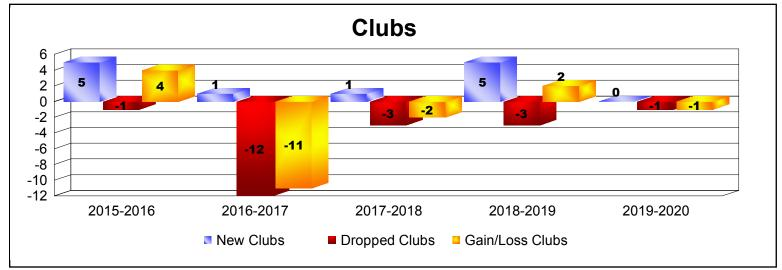
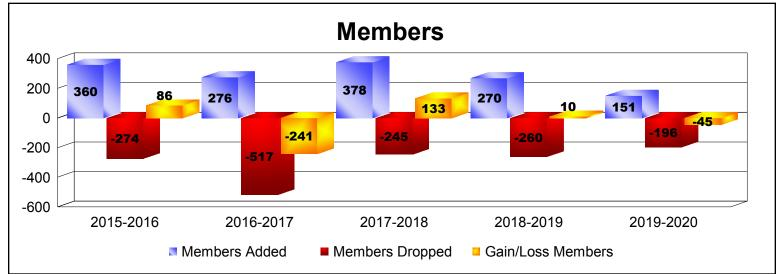
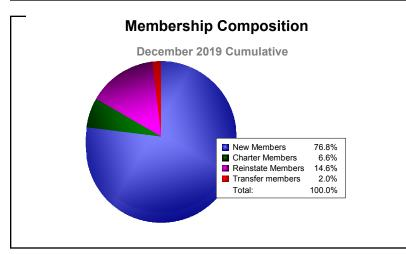
District 301 C

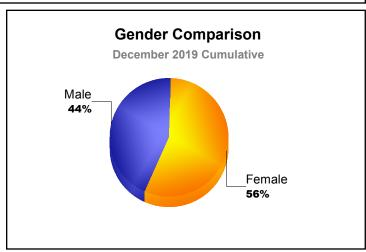
As of December 2019 Cumulative

Year	New Clubs	Dropped Clubs	Gain/ Loss Clubs	New Members	Charter Members	Reinstate Members	Transfer Members	Total Member Added	Total Members Dropped	Gain/ Loss Members
2015-2016	5	-1	4	173	166	21	0	360	-274	86
2016-2017	1	-12	-11	189	74	13	0	276	-517	-241
2017-2018	1	-3	-2	259	95	23	1	378	-245	133
2018-2019	5	-3	2	125	134	10	1	270	-260	10
2019-2020	0	-1	-1	116	10	22	3	151	-196	-45
Average	2	-4	-2	172	96	18	1	287	-298	-11









MBR0065 Page 1 of 1 1/6/2020 4:33:00AM